

# New Education Support Professional Guide

# Your Advocate. Your Partner. Your OEA.

We're working together to provide a quality public education to every student, regardless of zip code. Every student has a basic right to a great public education. That's why your Association is about more than salary and benefits. It's about creating schools and supporting the educators who are growing tomorrow's inventors, thinkers, artists, and leaders.







225 E. Broad St., Box 2550, Columbus, OH 43216 614-228-4526 | 800-282-1500

www.ohea.org

ORGANIZING AND MEMBERSHIP ENGAGEMENT organizing@ohea.org | 614-227-0046 | 866-427-0046

New Education Support Professional Guide © Ohio Education Association 2024



# Table of Contents

# Getting Started (Pages 4-10)

| Who We Are                               | 4  |
|--|----|
| OEA Core Values                          | 5  |
| Join Us                                  | 6  |
| Membership Benefits                      | 7  |
| Tips for Starting Your New Job as an ESP | 8  |
| Building Your Professional Profile       | 9  |
| Training Activities Log                  | 10 |
| Leave Records                            | 11 |

# Student Supports (Pages 11-22)

| Vital Ways ESPs Keep the School Environment Healthy and Safe | 12-13 |
|--|-------|
| Quality Public Education — It's Everyone's Job               | 14-15 |
| Addressing Student Discipline Issues                         | 16    |
| Preventing Student Discipline Problems                       | 17    |
| Recognizing Trauma's Impact on Student Learning              | 18    |
| Trauma-Informed Support for Students                         | 19    |
| Dealing with Disruptive Behavior                             | 20    |
| Responding to Hallway Disruptions                            | 21    |
| Identifying and Reporting Suspected Child Abuse              | 22-23 |

# Professional Issues (Pages 23-36)

| Planning for a Successful Supervisor Meeting |       |
|--|-------|
| Tips for a Successful Supervisor Meeting     | 25    |
| Preparing for a Substitute Worker            | 26-27 |
| Dealing with Workplace Assaults              |       |
| Recognizing and Reporting Sexual Harassment  |       |
| Using Social Networking Sites                |       |
| Code of Conduct for Ohio Educators           |       |
| Representation and Due Process               |       |
| The Value of Membership                      | 33    |
| Membership Benefits                          |       |
| Become a Member                              | 35    |
| ESP Job Classifications                      | 36-37 |

### Congratulations on your new Education Support Professional position!

As your OEA staff, we would like to welcome you. We hope this booklet provides helpful tips and resources in a variety of areas related to your profession. If you have questions, please contact your Local Association officers, representatives, or OEA Labor Relations Consultant for assistance.

# Who We Are

The Ohio Education Association (OEA) represents over 120,000 teachers, faculty members, and support professionals who work in Ohio's schools, colleges, and universities to help improve public education and the lives of Ohio's children. OEA members provide a wide range of professional education services in communities throughout the state.

Education Support Professionals strengthen our schools, communities, and associations across the country. They play an important role on the education team and in the lives of students both inside and outside of the classroom. They keep our schools running and our students safe, healthy, and ready to learn every day. They serve hundreds of thousands of students nutritious meals, transport Ohio's children, and work on the front lines in school building offices. Our members teach in kindergarten classrooms, high school labs, and university halls. They counsel adolescents and help students carve out career aspirations. They coach athletes and transport students to and from the schools and extra-curricular events. Members provide professional services to benefit students, schools, and the public in virtually every position needed to run Ohio's schools.

OEA members are dedicated to students and public education. Since 1847, OEA has been working to make schools better and improve public education. Our Association is dedicated to working in partnership with parents, community leaders, and elected officials to help Ohio's students and improve public education.



OEA Core Values

Our Core Values represent our Association's most deeply held beliefs. They are the fundamental forces that drive us. They are what we believe, and they are why we act with passion and steady commitment. Core values give us guiding principles.

# DEMOCRACY

The foundation of a strong democracy is high-quality public education, which is essential for an educated citizenry.

# **COLLECTIVE ACTION**

When we unite as one voice, we are strong advocates for learners and our profession.

# **FAIRNESS**

A high-quality education, accessible to all, promotes a fair and just society.

# INCLUSION

We respect and embrace the diversity of all communities.

# **INTEGRITY**

By holding ourselves to the highest standards, we promote good citizenship and maintain the public's trust.

# PROFESSIONALISM

Professional judgment and the expertise of educators are critical to student success. Educators deserve the status, compensation, and respect given to all professionals.

# Join Us! Ohio Association of Education Support Professionals (OAESP)



Each day **Education Support Professionals** (ESPs) keep schools running and students safe, healthy and ready to learn. ESPs serve in a wide range of professional, administrative, technical, and general staff working within the education sector, including aides, clerical services, custodial and maintenance services, transportation, food services, skilled trades, health and student services, and security services.

Join OAESP and help us raise the standards for out students and Education Support Professionals across Ohio. Visit: *https://www.ohea.org/oaesp/* 

# **OEA's ESP Educator Voice Academy**

Are you interested in taking your advocacy and organizing skills to the next level? The goal of the ESP Educator Voice Academy is to organize support staff across the state by empowering its members with training, mentorship, relationships, and resources. If you are interested in learning more about what we do and what our team can provide to you and your local, please contact – Matt Ides, OEA ESP Liaison, idesm@ohea.org.

# 

### Visit OEA's ESP Website : www.ohea.org/education-support-professionals/

# The Value of Membership

### Reach, teach, and inspire.

You're never on your own. Your membership gives you access to some of education's most sought-after authorities who provide new and innovative programs you can use in your work. With resources that cover classroom management and support, to more in-depth professional development provided by your local, state, and national affiliates—you have a team supporting you.

### Make your voice heard.

As trusted professionals, educators are best equipped to make school and classroom decisions to ensure student success. It's our mission to ensure educators have a seat at the table when education policies are made. As members of the Association, educators have a powerful voice in creating the policies that affect our students and our work sites.

### Grow your network.

We're a community of experienced professionals. Through a variety of online and offline tools, you enjoy access to valuable resources important to ESPs. Plus, you'll make connections with the educators at your work site, in your state, and among our over 120,000 members.

### Enjoy what matters most.

Membership means less worrying for you and more action from us. With representation at the bargaining table, liability insurance, and so much more. OEA provides advice and professional advocacy on the range of issues you face as an ESP: salary, working conditions, evaluation support, contract compliance and enforcement, and retirement.

# Belong to OEA: <a href="http://www.ohea.org/why\_belong">www.ohea.org/why\_belong</a>



7

# Getting Started

Getting a positive start sets the tone for a successful year—and career. All of us have too much to do and far too little time in which to do it. Here are some helpful tips for starting your new job as an Education Support Professional!

# Tips for Starting Your New Job as an ESP

- **Know your contract.** We strongly suggest you take the time to read your contract. Remember, the language in this contract defines your terms and conditions of employment. They are YOUR RIGHTS that have been MUTUALLY AGREED UPON. If you have any questions or concerns, please contact your Association President, Vice President, or OEA Labor Relations Consultant.
- If you need help, ASK! Get the help you need.
- Plan ahead for daily work and for big events: athletics, plays, PTA meetings.
- Take advantage of the experience of your colleagues. Make it a point to get to know one or two experienced ESPs both within your classification and other classifications. Listen to their advice, learn from their mistakes, and ask them about some of your more difficult problems. You'll feel less alone and more able to cope.
- **Build relationships.** Take time to say hello to others: the librarians, secretaries, bus drivers, teachers, counselors, school nurses, cafeteria workers, paraprofessionals, and custodians. As a union you rely on each other to build solidarity.
- Face up to common fears such as observations, evaluations, and supervisors by learning about the process and preparing with the help of colleagues.
- Ask questions No one expects you to know it all the first day.
  - Gain computer experience What systems do does my school district use?
  - Keep good records What do I keep?
  - What Training/professional development is available from my union and/or district?
  - What policies exist around infectious diseases and how does it impact my role at school?
  - Get work materials early What do I need to do my job?
  - Share my story What brought me here?
  - Create schedules and routines for work and home Where will I find the time?
  - Volunteer in the community and in your school district What's out there?
- Remember where you are working
  - There are always students around.
  - You may not know it, but others notice you.
  - You make a difference.
  - Have a friendly disposition.
  - You are in the "People Business" handle with care.
  - There is always something to learn.

# Building Your Professional Profile

. . . . . . .

Now is the time to start your professional file and keep records of your professional history. You will need it while employed in your current position and may need it to establish your work experience if you take a future job in another district. Here are a few things to include.

- Copy of your Collective Bargaining Agreement between your local Association and the Board
- Copy of your individual employment contracts
- Copy of all certificates or training licenses
- Copies of all observations and evaluations done by the administration
- Copies of enrollment forms in insurance programs
- Personal record of sick leave and personal leave
- Copies of any personalized correspondence from the administration to you or from you to the administration
- Copies of all documents in your personnel file
- Record of assaults, violence, or theft
- Record of student conflicts or challenges and the actions taken
- Record of dates of all trainings and workshops
- Copy of your school district's policy for the acceptable
  use of technology for staff and students



# Training Activities Log (Reproduce as needed for your portfolio)

| Activity | Date | Description | Location |  |  |  |
|----------|------|-------------|----------|--|--|--|
|          |      |             |          |  |  |  |
|          |      |             |          |  |  |  |
|          |      |             |          |  |  |  |
|          |      |             |          |  |  |  |
|          |      |             |          |  |  |  |
|          |      |             |          |  |  |  |
|          |      |             |          |  |  |  |
|          |      |             |          |  |  |  |
|          |      |             |          |  |  |  |
|          |      |             |          |  |  |  |
|          |      |             |          |  |  |  |
|          |      |             |          |  |  |  |
|          |      |             |          |  |  |  |
|          |      |             |          |  |  |  |
|          |      |             |          |  |  |  |
|          |      |             |          |  |  |  |
|          |      |             |          |  |  |  |
|          |      |             |          |  |  |  |
|          |      |             |          |  |  |  |
|          |      |             |          |  |  |  |
|          |      |             |          |  |  |  |
|          |      |             |          |  |  |  |
|          |      |             |          |  |  |  |
|          |      |             |          |  |  |  |
|          |      |             |          |  |  |  |
|          |      |             |          |  |  |  |
|          |      |             |          |  |  |  |
|          |      |             |          |  |  |  |

# Leave Records

### Sick Leave Days

|           | (YEAR) |      |      | (YEAR) |      |      | (YEAR) |      |      |
|-----------|--------|------|------|--------|------|------|--------|------|------|
| MONTH     | Earned | Used | Date | Earned | Used | Date | Earned | Used | Date |
| September |        |      |      |        |      |      |        |      |      |
| October   |        |      |      |        |      |      |        |      |      |
| November  |        |      |      |        |      |      |        |      |      |
| December  |        |      |      |        |      |      |        |      |      |
| January   |        |      |      |        |      |      |        |      |      |
| February  |        |      |      |        |      |      |        |      |      |
| March     |        |      |      |        |      |      |        |      |      |
| April     |        |      |      |        |      |      |        |      |      |
| Мау       |        |      |      |        |      |      |        |      |      |
| June      |        |      |      |        |      |      |        |      |      |
| July      |        |      |      |        |      |      |        |      |      |
| August    |        |      |      |        |      |      |        |      |      |
| TOTAL     |        |      |      |        |      |      |        |      |      |
| BALANCE   |        |      |      |        |      |      |        |      |      |

### Personal Leave Days

| (YEAR) |      |      | (YEAR) |      |      | (YEAR) |      |      |
|--------|------|------|--------|------|------|--------|------|------|
| Earned | Used | Date | Earned | Used | Date | Earned | Used | Date |
|        |      |      |        |      |      |        |      |      |
|        |      |      |        |      |      |        |      |      |
|        |      |      |        |      |      |        |      |      |
|        |      |      |        |      |      |        |      |      |

### Family Medical Leave Act - FMLA

FMLA is a federal program that provides unpaid leave for up to 12 weeks for those who qualify. Check your contract for specifics and eligibility requirements. It can be taken to personally recover from an illness or surgery, or take care of anyone in the immediate family, including children or parents. When you return from FMLA leave, you are guaranteed employment with your school district with the same salary, although it may not be the same position. For information about your school district's compliance with FMLA, contact your Local Worksite Representative or Union President.

# Vital Ways ESPs Keep the School Environment Healthy and Safe

At an Education Support Professionals Conference, ESPs spoke of the ways they are working with teachers and administrators to create a safe and healthy school environment for children and staff.

### Here are some ways ESPs make a difference:

### PROTECTING STUDENTS AND ENSURING SAFE TRANSPORTATION

- Inspect the bus for safety and cleanliness before each trip. Check after each trip to make sure no child is left on the bus.
- Provide bus safety classes for drivers.
- Participate in the Ohio Bus-ROAD-E-O to gain experience and credits towards your license.
- Use two-way radio to communicate with other drivers and dispatchers.
- Perform evacuation drills.
- Ensure buses are serviced regularly.
- Assign seats to prevent disruptions.
- Use video cameras controlled by drivers to deal with rowdy riders (if available).
- Present a safety program to new kindergarten students each school year and make sure older students know the rules.
- Listen to conversations to pick up potential problems.
- Security guards should be available at the bus garage to be with drivers coming in from late evening activity runs.

# Remember, you are the first ones to see the students in the morning. You can see who may be sad, having a hard day already and your smile means a lot.

### **KEEPING BUILDINGS AND GROUPS SAFE AND SECURE**

- · Check the building before the start and at the end of the work day.
- Best practice is having installed security cameras.
- Require sign-in sheets, ipad check-in, and visitors' badges.
- Resource officers can patrol grounds and halls, present safety programs, and make students and staff feel safe.
- · Keep all doors locked except main door, especially during after school sports activities.
- Have teachers and ESP staff members serve as hall monitors (if bargained).
- Set up computer software to check attendance. Place a call to the home if a child is absent.
- Keep emergency cards on file for every child, and ensure students do not leave with anyone not listed on their emergency cards.
- · Check for criminal backgrounds of anyone working on campus when students are present.
- Send a handbook explaining safety rules and procedures home with each student, and require that it be signed by a parent or guardian and returned.
- · Ask neighbors to call in whenever they observe anything suspicious.
- Keep shrubs and bushes cut back.
- Install lights and fences around the playground and inspect playground equipment regularly.
- Provide walkie-talkies for playground aides and teachers in different buildings.
- Set up an advisory council to ask for and respond to employee suggestions.

### PREPARING FOR EMERGENCIES

- Practice fire drills every month.
- Train crisis intervention teams to react to emergencies.
- Install intercoms or phones in every classroom for emergencies.
- Set up caller IDs for all lines to the school in case of bomb threats.
- Have an emergency number similar to 911 to summon security, and post in all buildings.
- Prepare course of action guidelines/evacuation plans for bomb threats.
- Have a code phrase that means, "Get all the children into a room and out of the halls, and stay in the room until the clear code is given."
- Take any threats made by students seriously.

### **ENCOURAGING STUDENTS TO SUCCEED**

- Greet everyone with a smile.
- · Give needy students positive reinforcement.
- Communicate with "at risk" students.
- Plan out-of-school activities.
- The local union program can solicit donations from businesses to buy items or provide scholarships for needy students.
- Mentor a child in reading or writing.
- Be observant, listen carefully.
- Make a concerted effort to reach out to children who are shy or troubled. Compliment them and acknowledge them whenever you see them.
- Allow children to express their feelings about school and home without judging them.
- Encourage children to share their problems. Find help or counseling if necessary.
- Work with families. Educate and inform parents on how to observe changes in their kids. Make positive phone calls to their homes.
- Provide a role model lifestyle, values, attitude, hobbies, interests.
- Ask kids how their grades are and if they need help.
- Eat lunch with a student.
- Set up a Big Brother/Big Sister program.
- Set aside time to read daily with a child.
- Follow your instincts and be a friend.

### **GUARDING AGAINST DRUGS, WEAPONS**

- Enforce zero tolerance for weapons, drugs, alcohol, fighting, tobacco, vaping, and inappropriate language.
- Have a system set up for legally checking lockers.
- Look for suspicious bags and lumps in pockets or coats and pass this information to proper authorities.
- Supervise children on the playground by watching for strangers.
- Provide an in-school drug/alcohol counselor.
- Monitor backpacks in schools.

### MAINTAINING SCHOOL BUILDINGS

- Improve sprinkler systems.
- Install handicapped access.
- Keep offices clean and sanitary.
- Monitor air quality. Upgrade ventilation system, install dust filters, and install clean air vents in buildings without windows.
- Remove old carpeting.
- Make sure the building temperature is in the comfort zone.
- Install fire windows.
- Keep and plant bushes that repel insects.
- Ensure all drains are properly cleaned and maintained.

### **PROTECTING WORKERS**

- Keep equipment in repair to avoid accidents. Report any equipment in disrepair, in writing.
- · Provide safety belts for lifting.
- Enforce and know OSHA laws.
- Ensure MSDS-Material Safety and Data Sheets are available for all chemicals.
- Make safety glasses and emergency showers/eye wash stations available.
- Require gloves for all custodians.
- Train food service workers to wash hands, wear gloves, and sanitize tables and food equipment after meals.
- Report all unsafe working conditions immediately and call your union representative.

### SUPPORTING COWORKERS

- · Share a hello and ask if they need any help.
- · Lend a listening ear to peers.
- Send notes, flowers, or candy to a co-worker who needs support.

\*A Note About OSHA

With the Occupational Safety and Health Act of 1970, Congress created the Occupational Safety and Health Administration (OSHA) to assure safe and healthful working conditions for working men and women by setting and enforcing standards and by providing training, outreach, education, and assistance. More than 4,500 workers lose their lives on the job every year. OSHA's mission is to prevent workplace deaths, injuries, and illnesses.

For more information, go to: www.osha.gov and your Local Association President



# **Quality Public Education — It's Everyone's Job**

"As a bus driver, I'm the first person in the education system to have contact with the children. I find that saying, 'Good morning,' 'What a pretty dress,' or 'Nice hat,' can bring a smile and comfort to a weary child." — TRANSPORTATION SERVICES MEMBER

"Our school requires office check-in, visitor and employee badges, an intercom system with a call button in each classroom, video cameras in the buses, and locked outside doors from 8:05 a.m. to 3:00 p.m." — SECURITY SERVICES MEMBER

"Our district has classes for self-defense, first aid, and workplace safety. These classes are on weekends and evenings for professional growth." — HEALTH & STUDENT SERVICES MEMBER

"Bomb threats are taken very seriously in our county. Buildings are evacuated and bomb squads and police are called each time. As secretary, I don't let packages stand unopened or uninspected. I check for P.O. numbers to match my paperwork." — CLERICAL SERVICES MEMBER

"I try to help children respect their school building and themselves." — PARAEDUCATORS MEMBER

"Here's our safety drill: when we hear 'music, art, phys. ed. canceled,' all children everywhere must go to the nearest classroom, close the door, and wait until 'all clear' is announced."- CLERICAL SERVICES MEMBER

"I'm an aide on a bus with special needs students, three of whom are in wheelchairs. Having me there helps the bus driver and reassures the parents." - TRANSPORTATION SERVICES MEMBER

"I've implemented a 'Second Step', a violence prevention program, for the children in my class." — PARAEDUCATORS MEMBER

"Protecting children means more than just their immediate safety. It could be just keeping an eye on them and giving them a little adult attention. It doesn't have to be a big program." - HEALTH & STUDENT SERVICES MEMBER

"We're raising money for a scholarship from ESPs." — TECHNICAL SERVICES MEMBER

"We are working with our district to improve air quality. We've enlisted parents to help with this problem, since districts tend to listen to them." — CUSTODIAL & MAINTENANCE SERVICES MEMBER

"I went to the school board and asked for permission to serve breakfast for needy children on a two-week trial basis. They were apprehensive, but OK'd it. I had teachers survey the student's grades in the first-hour classes before the breakfast program began, and then during the two weeks that breakfast was offered. The results of the survey were so impressive the board made the program permanent. It has been a huge success for the last five years." — FOOD SERVICES MEMBER



# **Addressing Student Discipline Issues**

Education Support Professionals play a critical role in helping the school maintain student conduct and resolve student disciplinary issues. For the efforts of the individual staff member to work, it is essential to have a systematic, district- or school-wide policy of student discipline. It is also essential to have a principal who helps staff maintain a positive, proactive approach by providing a dependable system of support and in-service training for all staff and the opportunity to coordinate their actions.

When individual staff members are confident that parents are aware of the school's discipline policy and that the administration will back them up in their efforts and will follow through on the agreed-upon policy, they are more likely to take necessary action.

How can you, as an ESP, support positive student behavior?

# Preventing Student Discipline Problems

You are a key person in keeping the school's physical environment conducive to learning as well as a safe, supportive environment.

### GET THE YEAR OFF TO A GOOD START.

- Learn your school and district policies toward discipline as soon as possible. It is important to know what the school's expectations are for both you and the student.
- Plan your movements throughout the school with student contact in mind. Whether it's on the bus, in the hallway, during class or in the cafeteria, students need to see you as a professional.
- Learn students' names whom you encounter regularly. All bus drivers should devise a seating arrangement to help with this. Referring to students by name lets them know you care about them as individuals and is much more effective when correcting student behavior.

### **BE FIRM AND FAIR.**

Firmness should not be equated with harshness. Being firm means using an emphatic voice, looking directly at the student and, if necessary, moving toward the student.

### BE CONSISTENT IN YOUR APPLICATION OF SCHOOL RULES.

Consistency in dealing with disruptive behavior is crucial if students are to view staff members and the system as being fair.

### ACKNOWLEDGE THE DIVERSITY AND INDIVIDUALITY OF YOUR STUDENTS.

Be aware of how different cultures and ethnic backgrounds react to different situations. For example, in some cultures, it is disrespectful for a child to look directly at an adult. They may look down a lot.

### DRAW STUDENTS OUT IN CONVERSATION IF TIME PERMITS.

Let them get to know you.

GIVE EACH STUDENT THE CHANCE TO FEEL IMPORTANT AND USEFUL.

### Acknowledge them and take the appropriate time to listen.

# LET EACH STUDENT FEEL YOUR GENUINE INTEREST IN THEM WHENEVER YOU ARE AROUND.

- Recognize situations which can lead to discipline problems.
- Follow school policy for tardiness to class, running in the halls, or roughhousing.
- Pay attention to disorder in the hallway, cafeteria, and outside areas. Take note, and share concerns with colleagues first, then with others as needed.



# **Recognizing Trauma's Impact on Student Learning**

"Trauma can impact an individual in many ways, and an individual's response to a traumatic event can vary. Circumstances of the event such as when, how, where, how often, and the responses of others can impact an individual's response. Children may experience symptoms related to brain development, learning, and behavior — all of which impact academic success." — Ohio Department of Education

According to 2017-2018 data from the Kids Count Data Center, 23% of Ohio's children have experienced two or more adverse childhood experiences, or ACES.

### Those adverse experiences are defined as:

- Frequent socioeconomic hardship
- Parental divorce or separation
- Parental death
- Parental incarceration
- Family violence
- Neighborhood violence
- · Living with someone who was mentally ill or suicidal
- · Living with someone who had a substance abuse problem
- Racial bias

In 2017-2018, the national average for all children experiencing adverse childhood experiences was 19%. Ohio's percentage places the states' children in the top quartile of all states when measuring for adverse childhood experiences; only eight states have higher rates of adverse incidences for their children.

According to the National Child Traumatic Stress Network, when children do not have consistent safety, comfort, and protection in their homes and communities they often develop coping mechanisms that help them to survive in stressful and traumatic environments. Should the stress and trauma continue for extended periods of time, these coping mechanisms can inhibit a child's ability to develop cognitively, socially, and physically. Ohio's professional educators are reporting that they see more children each year who exhibit stress and behaviors in their school communities. Without adequate training in trauma and its effects on children, these dedicated teachers, and educational aides are seeking support and assistance for their students.

### Major symptoms of trauma include:

**Cognitive delays** A delay in normal brain development process

### **Inability to process relationships and emotions** Difficulty forming or maintaining relationships

Inability to predict and make inferences

Difficulty understanding cause and effect

Wariness of the future The future feels unpredictable and out of control

# **Trauma-Informed Support for Students**

We believe that all schools can benefit from a trauma informed model of education, and that all schools should have state and local funding to support this school reform effort. Safe and supportive schools are healthy learning and working environments, and educators must be empowered to create and implement dynamic trauma informed schools where all students, including those who have been affected by traumatic events can learn and thrive.

### Educator objectives to support students who have/may be experiencing trauma include:

- Creating a safe space and nurturing healthy relationships for students.
- Helping kids identify their emotions as a first step toward getting calm and centered.
- Using exercises that help mind-body connections to help kids manage their emotions.
- Helping students learn self-regulation strategies to help them calm down during a trigger experience.
- Noticing changes in student behavior and working with a guidance counselor or school social worker to bring in additional support.
- Championing healthy, trusting relationships by connecting each student with at least two other caring adults.
- Helping students understand how their brains work so they can be aware of how they learn.
- Helping students build a vocabulary for the emotions they feel themselves and observe in others.

Fortunately, there are resources available in Ohio for our educators. The Ohio Mental Health and Addiction Services Trauma-Informed Care Initiative is working state-wide to deliver professional development for those who are in contact with children who have experienced trauma. The Ohio Department of Education website references the effects of trauma and offers resources that describe Trauma Informed Schools as places where students and staff feel safe, welcome, and supported, and where the impact of trauma is at the center of the mission of delivering education content and policy development for the functioning of the school.

# Resources

Adversity in Childhood and Childhood Trauma http://www.tinyurl.com/adversity-in-childhood

**The Impact of Trauma on Students** http://www.tinyurl.com/impact-of-trauma

### Students Exposed to Trama

https://www.apa.org/ed/schools/primer/trauma

**Understanding the Traumatized Child — OSU Opioid Overdose Family Support Toolkit** *https://u.osu.edu/toolkit/* 

# **Dealing with Disruptive Behavior**

No matter how good your rapport is with students, you can't prevent all disruptive behavior. Kids will talk, swear, fight, push, and carry weapons in spite of the rules. The question is, "What do you do about it?" Again, you must be aware of the discipline policies of your school building and your district before a discipline problem arises.

### Here are a few general guidelines for dealing with school building disruptions:

- Don't take it personally. Likewise, avoid making reprimands personal.
- Avoid sarcastic remarks.
- Don't threaten actions with which you will not or cannot follow through. If you state a consequence for a specific behavior, enforce it.
- Be specific. Refer to the disruptive student(s) by name and specify the misbehavior and the preferred behavior.
- **Be careful approaching the student.** Do not touch the student unless it is a matter of safety. When a situation threatens to get out of hand, immediately remove the student(s) from the situation, if possible. Removing the audience from the picture will often diffuse the situation.
- Don't hesitate to ask for the help of other professionals in your building when dealing with serious student
  problems. These could include fellow staff members, teachers, counselors, psychologists, or your building principal.
- As soon as possible, write up a description of the incident. Be sure to include the student name(s), adult observers, time, date, and circumstances of the environment (i.e. wet floor, trash, lighting).
- Ask the disruptive students to leave the area immediately, but be clear as to whether they are to wait outside the door for you or report to the principal.
- Maintain your poise and continue with your work. Do not permit a student to break up your workday by quarreling with them or by forcing an issue.
- Never argue with a student. Correction of a problem must be completed by you and/or supervisor/principal as soon as possible.





# **Responding to Hallway Disruptions**

- Leave things alone when a brief and minor disturbance occurs with no danger of its continuing or interrupting the flow of student traffic.
- End the action indirectly when it looks as though someone may get hurt. Let the student or students involved know you're aware of what's going on through expression or quiet action.
- Give the matter closer attention when a high level of emotion is evident. Ask the disruptive student(s) what's going on and respond appropriately. Again, providing a one-to-one exchange by immediately removing the student(s) from the situation will allow you to determine more quickly what the problem is before a full-blown altercation occurs.
- **Give clear directions.** When a situation threatens to get out of hand, or risk harm to someone, spell out directions clearly. Explain to the student(s) involved the consequences of their actions and let them know you will follow through.
- **Return to your work** when the situation has resolved itself or another authority figure has taken charge of the student.
- Give positive feedback.
  - When you've noticed an improvement in a student's behavior or attitude, let them know you're aware of it. Even a quick smile or friendly hello in the hallway can work wonders.
  - Call attention to positive behavior. All of us need to hear what we're doing "right" and this can serve as a powerful reinforcement of the behavior everyone wants to see in your school.
- Keep good records. Keep a log of serious discipline problems, including actions taken.
- Maintain a consistent, calm, and friendly manner when returning to your duties. If needed, ask for a short break to regain your composure.



# Identifying and Reporting Suspected Child Abuse

Recognizing the fears and sensitivities of our children is very important for today's education employees. Children who have been or are currently being subjected to abuse outside of school will be more likely to misinterpret actions that other students would not. A child who shows no outward signs of abuse may still be living in terror of being touched or may have an emotionally devastating reaction to a simple verbal reprimand.

Being aware of some of the signs of abuse may save you and the child from unnecessary turmoil resulting from an innocent action or statement.

There are several behavioral clues that may lead you to suspect that a student is being abused. Of course, one sign or symptom does not necessarily indicate child abuse, but there are some clues that may lead you to suspect it.


# Watch for a Child Who

- appears nervous, disruptive, or hyperactive;
- has a pattern of unexplained injuries or an inordinate number of "explained" ones;
- comes to school inappropriately dressed for the season;
- is habitually late or often absent from school;
- arrives early or leaves late because they are reluctant to go home;
- is unusually fearful of adults and other children;
- is unusually shy, withdrawn, or passive;
- goes to the bathroom with difficulty;
- is constantly tired, thin, or shows evidence of malnutrition.

Bus drivers, food service, paraprofessionals, secretaries, teachers, counselors, school administrators - All education employees have a mandatory duty to report child abuse and may be found guilty of a misdemeanor if they knowingly fail to make an immediate report by telephone or other method to the proper authorities. Check your school district policy on child abuse reporting. If you are not absolutely sure what the policy requires of you, get your questions answered right away.

The Ohio abuse reporting law (ORC: 2151.421).

For more information, go to: http://codes.ohio.gov/orc/2151.421



# **Planning for a Successful Supervisor Meeting**

### There are several ways in which a supervisor meeting can help you succeed:

- It demonstrates your poise and professional demeanor
- It shows that you and the supervisor are on the same team
- It encourages working together to find approaches that best meet the district's and your needs

If you believe the meeting is disciplinary in nature, please see Weingarten Rights (page 30).



# Tips for a Successful Supervisor Meeting

- **Don't wait too long to schedule a meeting with your supervisor.** Let your supervisor know that you know your job. If needed, ask clarifying questions. Make an effort to periodically communicate with them throughout the school year.
- Schedule adequate time. Remember to allow yourself enough time to write notes and to discuss mutual concerns.
- Try scheduling your meeting at a convenient time and place for your supervisor.
- If a job description has not been provided for your position, consider making up a fact sheet about your job description. Sharing this with your supervisor will clarify everyone's expectations.
- Relax, smile, speak slowly, and don't be afraid to ask questions of your supervisor. If your supervisor is not able to answer a question, ask for help in getting an answer.
- Set a positive tone. Open with a positive statement about your work and abilities. Wherever possible during the conference, include good news about your job experiences. Focus on your strengths and frame any difficulties as "areas of need."
- **Be specific.** When commenting on positive or negative aspects of your position, use specific examples of what you know or have experienced. Don't refer to any rumors.
- Ask for your supervisor's opinions. Your supervisor may have ideas about your job. They may have worked in your position at one time. Ask if there is anything they want to know about you and/or additional job expectations.
- **Stress cooperation.** Let your supervisor know that you want to work together to help the district. Listen to their concerns and try to design approaches that meet your supervisor's needs, your needs and, most importantly, the district's needs.
- End on a positive note. Be sure to end the conference on a positive note, summarizing the actions that you will take. Offer to meet again. Be sure to thank your supervisor for their time.
- Keep a record of the meeting. Keep notes that summarize your conversations. Include specific suggestions for improvement that were discussed during the conference. You might also consider making copies of notes made and actions agreed upon during the conference so that your supervisor also has a clear record of your activity.




# Preparing for a Substitute Worker

Preparing for a substitute worker can be challenging. But, if preparing for a substitute is difficult, being one is even more challenging since substitute workers are expected to step directly into your job.

Some pointers to help you prepare for your substitute:

- Find out the district policy regarding substitute workers. What are you expected to leave for them? What are they expected to do? What are they not allowed or not expected to do?
- Establish a substitute folder that contains your job description and a complete schedule of your work day.
- Leave the following information for the substitute: up-to-date work schedule, list of school staff (principal, secretary, and other staff members) who can help.
- Leave word with your colleagues asking them to check in on your substitute occasionally throughout the day to see if they need anything or have any questions.



# **Dealing with Workplace Assaults**

With any job, there is a risk for injury and assault while being at work. Working in public education is no different, and in this case there can be a risk of assault or harm from students. If you are the victim of an assault on school property or at a school-related function, the following procedures are recommended:

- · Contact the proper school authorities.
- Contact your Local Association President.
- · Contact your OEA Labor Relations Consultant.
- File all appropriate police reports. Press charges against the assaulting student(s) or others.
- Go to a doctor. Get a doctor's statement if there is even a remote possibility of personal injury.
- Take pictures, if relevant, and possible, of injuries or property damage.
- Determine your rights to Assault Leave under the collective bargaining agreement.
- Do not talk to anyone representing the student or others without prior counsel.
- Inquire from your human relations or personnel department which papers and forms are necessary for a possible Workers Compensation Claim.
- Write down all details of the situation as soon as possible after the assault incident, including names, witnesses, date, times, location, and general conditions.
- Remember: OEA members have a right to legal assistance from an experienced attorney under the OEA/NEA Legal Services Program if they are injured by a student (For more information please visit https://ohea.org/resources/affiliate-resources/ oea-legal-services).

# **Recognizing and Reporting Sexual Harassment**

Federal law and a series of court decisions require that all workplaces and schools be free of sexual harassment.

### In the workplace

Title VII of the 1964 Civil Rights Act protects all public employees from discrimination in employment (including hiring, promotions, salaries, benefits, training, and on-the-job treatment). Title IX of the 1972 Education Amendments protects employees and students by prohibiting discrimination on the basis of sex in educational institutions, educational programs, or other institutions that receive federal funds.

Federal regulations define sexual harassment as unwelcome sexual advances, requests for sexual favors, and other verbal and physical conduct of a sexual nature when:

- submission to such conduct is made whether explicitly or implicitly a term or condition of an individual's employment,
- submission to or rejection of such conduct by an individual is used as the basis for employment decisions affecting such individual, or
- such conduct has the purpose or effect of unreasonably interfering with an individual's work performance or creating an intimidating, hostile, or offensive working environment.

### **Involving students**

In working with young people, there is sometimes a tendency to dismiss inappropriate behavior as "just being kids" or "teenage flirting." In general, if an individual feels harassed, it is likely that a violation of policy and law has occurred.

All school districts must have written policies that address student-student, staff-student, staff-staff, and student-staff sexual harassment. They designate individuals to be consulted with or reported to and establish appropriate processes. Such policies are generally distributed annually (possibly in your orientation materials) and should be read carefully. School staff members are expected not only to exercise good judgment over their own actions, but to protect students from being victimized.

If you have any doubts about a situation, consult the district's designated person or your Local Association Representative.

### What should a target of sexual harassment DO?

- Do tell the harasser that you dislike the behavior and that you expect it to stop.
- Do keep a written record of all harassing acts.
- · Do tell others about the problem so they can observe and, if necessary, corroborate your claims.
- · Do make sure that school, college, or university officials are aware that you have been sexually harassed.
- **Do report the problem** to your Labor Relations Consultant for assistance.

### What should a target of sexual harassment NOT DO?

- Don't ignore the harassment. Ignoring it will only encourage the harasser. Tell the harasser to stop.
- Don't delay addressing the problem.
- **Don't blame yourself.** Harassment is unwanted and can make you feel trapped, confused, helpless, embarrassed, or scared. You certainly didn't ask for any of those feelings.
- **Don't be embarrassed to share the problem.** Tell someone you can trust, and ask them to help you take the necessary action.

# **Using Social Networking Sites**

As social networking sites continue to be used by OEA members, the Ohio Education Association (OEA) has monitored and evolved our initial guidance on the use of such sites. Facebook, Twitter, Instagram, Snapchat, and other social sites when used appropriately, can be powerful tools for sharing information and building community around important issues, including public education.

Nonetheless, the use of social networking sites may expose members to unintended consequences which could impact jobs and careers. The following tips can help minimize the possibility of any adverse consequence on members' employment and teaching licenses.

- Members should not post, do, say, or write anything on a social network that they would not want to see on the front page of the local newspaper or would not say or do in front of students, parents, or the Board of Education.
- Members should not post material to their sites that may be considered inappropriate or unprofessional, including pictures and links. Members should monitor the content of their "pages" and remove anything inappropriate or questionable immediately. Members should not join and should end affiliations with sites that are unprofessional or inappropriate.
- Members should never post any information that would identify a student, and members should refrain from posting critical comments about students and school officials. Unfortunately, school employees do not have the same free speech rights as the general public, and the content and impact of some speech may subject members to discipline, including termination.
- Members should educate themselves and take all appropriate precautions available on the social networking sites they are using. For example, "pages" should be marked private, and all requests to become "friends" should be approved by the member. A member should never grant access to their "page" without knowing who the person making the request is.

If a member is threatened with discipline by their local Board of Education or the Ohio Department of Education (ODE) because of the use of a social networking site, they should contact their Labor Relations Consultant (LRC) immediately. The member may be eligible for legal services to assist with the issue.

This document is not meant to be comprehensive or a substitute for common sense when using social networking sites, and it is not intended to provide legal advice. For additional information, members should contact their Labor Relations Consultant (LRC).



# Code of Conduct for Ohio Educators

In fulfilling their obligations to the profession, educators shall act as follows:

- 1. Educators behave in a professional manner realizing that one's actions reflect directly on the status and substance of the profession.
- 2. Educators maintain a professional relationship with all students at all times, both in and outside the classroom.
- 3. Educators accurately report information required by the local Board of Education or governing board, state education agency, federal agency, or state or federal law.
- 4. Educators adhere to federal, state, and local laws and statutes regarding criminal activity.
- 5. Educators comply with state and federal laws related to maintaining confidential information.
- 6. Educators serve as positive role models and do not use, possess, or unlawfully distribute illegal or unauthorized drugs.
- 7. Educators ensure that school property, public funds, or fees paid by students or the community are used in the best interest of students and not for personal gain.
- 8. Educators fulfill all of the terms and obligations in their employment contract.
- 9. Educators use technology in a responsible manner and safeguard the electronic devices and data entrusted to them.



For more helpful information on Code of Conduct please see ODE's Code of Conduct Tip Sheets: http://education.ohio. gov/Topics/Teaching/Professional-Conduct/Resources-and-Frequently-Asked-Questions/ABConduct-Tip-Sheets

# **Representation — "Weingarten" Rights**

Union employees have the right to Union representation during an investigatory interview—if the employee reasonably believes the investigation at the interview will result in discipline. The employee must CLEARLY REQUEST representation to claim this right.

- 1. An employee's right to representation in an interview applies to situations where the employee reasonably believes the investigation at the interview will result in discipline. In this kind of situation, the employee is entitled to Union representation.
- 2. The employee MUST CLEARLY REQUEST representation to claim this right (There is no right to representation unless an employee requests it. The employer has no duty to inform the worker of this right).
- 3. An employer does not have to grant a "Weingarten" request; once an employee makes a request for Union representation, an employer has three options:
  - a. The employer may grant the request.
  - b. The employer may deny the request and stop the investigatory interview immediately.

c. The employer may give the employee the option of continuing the interview without a representative or discontinuing the interview.

4. There are limits on Weingarten rights, the most important being that these rights only apply to "investigatory interviews." If an employer has already made a decision to discipline and the interview is only for the purpose of informing the employee of that decision, then the meeting is a "disciplinary meeting," not an "investigatory interview" and there is no legal right to Union representation. However, even though there is no legal right to have Union representation at the time discipline is imposed, many local Unions have negotiated this right in their contracts.

# Due Process — "Loudermill" Rights

# The employer may not take the employees' property without due process of law. The contract gives the employees property interest in their jobs.

In a decision announcing a Constitutional right for public employees not possessed by private employees, the United States Supreme Court in Cleveland Board of Education v. Loudermill held that most public employees are entitled to a hearing before they are discharged. However, the "hearing" is not a full evidentiary hearing and need not include the opportunity to cross-examine your accusers.

### All that is required is:

- 1. Oral or written notice of the charges and time for hearing;
- 2. An explanation of the employer's evidence; and
- 3. An opportunity to present "their side of the story."

Since the issuance of the Loudermill decision, the lower courts have strictly limited the remedy for Loudermill violations. Specifically, an employee deprived of his Loudermill rights is not entitled to reinstatement if the employer can prove that there was just cause for the discharge in any case.

# **Membership Benefits**

### Legal Representation and Protection

OEA/NEA Legal Services Plan

Educators Employment Liability Insurance provides you with:

- \$1 million in coverage for civil claims brought against you, representation, or reimbursement for the defense of criminal charges related to your employment\*
- OEA/NEA Legal Services Program for the defense of your employment rights, including retirement interests\*
- OEA/NEA Attorney Referral Program, which provides you quality legal services for personal matters at reduced rates<sup>\*</sup>

\*Note: Terms and conditions of coverage are set forth in program documents. Contact your OEA Labor Relations Consultant to obtain additional information.

### **Professional Development**

- Contact your Labor Relations Consultant and/or Association Representative to find professional development trainings specific to Ohio laws and education expectations.
- Information about your profession and the activities of your Local Association through publications such as Ohio Schools magazine and NEA Today, as well as OEA, and NEA websites at www.ohea.org and www.nea.org.
- Leadership in dealing with major state and national education issues.
- Free and open to all, NEA edCommunities is the place online where educators, school support professionals, and community members join forces to improve student success.
   www.nea.org/professional-excellence/student-engagement/tools-tips/nea-edcommunities
- The NEA ESP Quality Department's goal is to provide NEA's ESP members with resources that assist them in elevating their careers.

https://www.nea.org/about-nea/our-members/education-support-professionals

### **Economic Benefits**

OEA has a proven track record of achieving higher pay, improved benefits, better working conditions, and protection of retirement interests. Such gains have been made possible through years of skillful negotiations with school boards and lobbying efforts by OEA.

Through NEA Member Benefits (*www.neamb.com*), members are also eligible for:

- Life Insurance
- Casualty Insurance
- Savings, Deposit, and Investment Services
- Credit Programs
- Mortgage and Personal Loans
- Special Discounts

By taking advantage of just one or two NEA Member Benefit programs, you can often recover the entire cost of your annual dues.


# **Become a Member**

When you become a member of OEA/NEA, you automatically become a member of four separate but united organizations—your local, district, state, and national Associations.

These organizations work together to give members the comprehensive protections for which OEA is known. OEA/NEA membership pays for itself the first year, the second year, and over a lifetime of employment.

For information about how you can get the most out of your membership in Ohio's premier education Association talk to your Association Officers, Worksite Representatives, or Association Membership Chair.

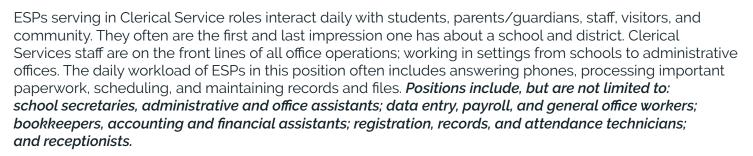
For more info, please visit: https://www.ohea.org/why\_belong/



# **ESP Job Classifications**

National Education Association ESP classifications, descriptions, and resources may be found at: www.nea.org/about-nea/our-members/education-support-professionals

# Clerical Services (C) 🦚



### Custodial and Maintenance Services (CM)

ESPs serving in Custodial and Maintenance roles keep schools safe and clean for students,

parents/guardians, staff, visitors, and community. In this position, ESPs often perform heavy cleaning and groundskeeping duties such as clearing snow, electrical repairs, cleaning up spills, waste disposal and recycling, painting, and maintaining uniform temperatures. Positions include, but are not limited to: building and grounds maintenance staff, custodians, mechanical and electrical repairers, and laborers.

### Food Services (F)



### Health and Student Services (HS)

ESPs providing Health and Student Services perform a wide variety of duties that improve and protect student health and welfare. Typical tasks include providing first aid, monitoring immunizations, conducting health screenings, supporting children with chronic health conditions, and assisting sick and injured children/staff. Positions include, but are not limited to: licensed practical nurses, nurses' and health aides, and community welfare service workers.

### Paraeducators (P) (??

ESPs serving as Paraeducators assist with classroom instruction and intervention, support students with special needs, and perform a variety of other duties such as preparing materials, recordkeeping, and monitoring students in non-classroom settings. Positions include, but are not limited to: instructional and non-instructional assistants, teachers and program aides, library aides and assistants, preschool caregivers, bus and playground monitors, and crossing guards.

# Security Services (S) 区

ESPs serving in Security Service roles keep students and staff safe. Security Service staff have expertise in security techniques, policy development, investigating bullying issues, drugs and substance abuse prevention and intervention, and emergency response planning. Positions include, but are not limited to: security workers, guards, and school resource officers.

# Skilled Trades (ST)



ESPs providing Skilled Trades services maintain and improve the physical quality of buildings and offices, and repair and maintain machinery that is essential to the functioning of a school. NEA Skilled Trades staff perform a wide variety of jobs that require specialized expertise and often licenses or certifications in certain areas. Positions include, but are not limited to: electricians; carpenters; painters; heating ventilation, and air conditioning technicians; mechanics; machine operators, assemblers, and inspectors; and printing service staff.

### Technical Services (T)



ESPs providing Technical Services are continually learning about current trends and innovations of the field in order to maintain high standards of technology and efficient communications. Duties involve: installation, repair, and upgrade of computers and networks; teaching students and staff the proper use of the latest computing and internet technologies; and development of policies and safeguards to protect students, parents/guardians, staff, visitors, and community searching for/sharing information. Positions include, but are not limited to: audiovisual, language, science, mechanical, and electrical technicians; programmers; systems analysts; graphic artists; and data processing specialists.

# Transportation Services (TR)

ESPs serving in Transportation Service roles are the first people to greet students on their way to school and the last to say goodbye as they return home. Duties involve: operation and maintenance of district vehicles; safe transportation of students with special needs; student code of conduct and supporting positive discipline protocols; and executing first aid and emergency evacuation procedures. Positions include, but are not limited to: bus or van drivers, vehicle mechanics, garage workers, transporation maintenance workers, and delivery persons.



# OHIO EDUCATION ASSOCIATION



225 E. Broad St., Box 2550, Columbus, OH 43216 614-228-4526 | 800-282-1500

# www.ohea.org



INSTAGRAM





YOUTUBE

PINTEREST

New Education Support Professional Guide © Ohio Education Association